

## Classic, Taping Stations with Open Shelf, Doors and Drawer box



- Drawers can hold up to 75 lbs.
- Ships flat to save money
- Easy assembly
- Easily connect units
- Comfortable padded seats
- Tough, knit-backed, vinyl upholstery
- 450 lbs combined load and force capacity

## **Prop 65 Warning**

WARNING: This product can expose you to chemicals, including chromium, which is known to the State of California to cause cancer or reproductive toxicity. For more information go to www.P65Warnings.ca.gov.

## **Specifications**

Each Station Seat — 48" D x 27" W or 30" W

Each Seat Section — 39" D x 24" W x 36 Seat H"

Each Connecting Shelf — 40" D x 21" W

2-Station Model:	72" W
3-Station Model:	117" W
4-Station Model:	162" W



by Clinton Industries

## **Options**



**717 Option**Upholstered Wall Mounted
Backrest Pad



**718 Option**Laminated Hook & Loop
Wall Board



**822 Option** Laminate Team Logo Wall Board



**715 Option**Drop-In, Waste Hamper for Taping Stations



**823 Option**Laminate Countertop for Classic Taping Stations



**824 Option** Team Logo Laminate Doors Classic Style




**721Option** Team Logo Side Panels/ Classic




**728 Option** Team Logo Vinyl Sticker on Classic Table Frame




**055 Option**Door & Drawer Locks



**729 Option** Team Logo Wall Sticker 24" x 24" Max



**831 Option** Team Logo Wall Sticker 12" x 12" Max



**830 Option** Team Logo Wall Sticker 6" x 6" Max

Laminate/PVC Colors





Gray

**Standard Upholstery Colors** NOTE: Other colors may be available by request, although it may result in upcharges and longer lead times.

