

Classic, Taping Stations with Open Shelf, Doors and Drawer



- Doors have fully adjustable, soft-close hinges
- Drawers can hold up to 75 lbs.
- Ships flat to save money
- Easy assembly
- Easily connect units
- Comfortable padded seats
- Tough, knit-backed, vinyl upholstery
- 450 lbs combined load and force capacity

Prop 65 Warning

WARNING: This product can expose you to chemicals, including chromium, which is known to the State of California to cause cancer or reproductive toxicity. For more information go to www.P65Warnings.ca.gov.

Specifications

Each Station Seat — 48" D x 27" W or 30" W

Each Seat Section — 39" D x 24" W x 36 Seat H"

Each Connecting Shelf — 40" D x 21" W

2-Station Model:	72" V	V
3-Station Model:	117"	W
4-Station Model:	162"	W



by Clinton Industries

Options



717 OptionUpholstered Wall Mounted
Backrest Pad



718 OptionLaminated Hook & Loop
Wall Board



822 Option Laminate Team Logo Wall Board



715 OptionDrop-In, Waste Hamper for Taping Stations



823 OptionLaminate Countertop for Classic Taping Stations



824 Option Team Logo Laminate Doors Classic Style




721Option Team Logo Side Panels/ Classic




728 Option Team Logo Vinyl Sticker on Classic Table Frame




055 OptionDoor & Drawer Locks



729 Option Team Logo Wall Sticker 24" x 24" Max



831 Option Team Logo Wall Sticker 12" x 12" Max



830 Option Team Logo Wall Sticker 6" x 6" Max

Laminate/PVC Colors





Gray

Standard Upholstery Colors NOTE: Other colors may be available by request, although it may result in upcharges and longer lead times.

