

Classic, Taping Stations with Upper and Lower Shelves and Tiered Shelf Box

1702-4 Four Stations

1702-3 Three Stations



1

- Easy-clean, high pressure, laminated-plywood frame and ultra-durable, PVC-laminated legs
- Full, upper shelf with special, plastic, E-Z access compartment for often used items under each seat
- Full, laminate, lower shelf under each seat
- One, tiered shelf box in connecting sections
- One adjustable shelf in each tiered shelf box
- Ships flat to save money
- Easy assembly
- Easily connect units
- Comfortable padded seats
- Tough, knit-backed, vinyl upholstery
- 450 lbs combined load and force capacity

Prop 65 Warning

WARNING: This product can expose you to chemicals, including diisononyl phthalate (DINP), which is known to the State of California to cause cancer. For more information go to www.P65Warnings.ca.gov.

Specifications

Each Station Seat — 48" D x 27" W or 30" W Each Seat Section — 39" D x 24" W x 36 Seat H" Each Connecting Shelf — 40" D x 21" W

1702-2 Two Stations

2-Station Model:	72″ W
3-Station Model:	117″ W
4-Station Model:	162″ W



Options



717 Option Upholstered Wall Mounted Backrest Pad



718 Option Laminated Hook & Loop Wall Board




822 Option Laminate Team Logo Wall Board



715 Option Drop-In, Waste Hamper for Taping Stations




823 Option Laminate Countertop for Classic Taping Stations



729 Option Team Logo Wall Sticker 24" x 24" Max




721Option Team Logo Side Panels/ Classic



831 Option Team Logo Wall Sticker 12" x 12" Max



728 Option Team Logo Vinyl Sticker on Classic Table Frame



830 Option Team Logo Wall Sticker 6" x 6" Max



Standard Upholstery Colors NOTE: Other colors may be available by request, although it may result in upcharges and longer lead times.

